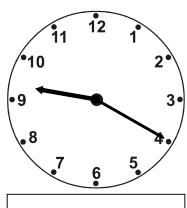


Date:

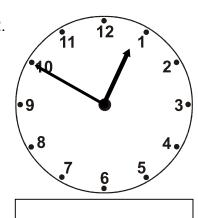
Five Minute Intervals - Read Analogue, Write Digital (2)

Write the time shown on each clock in digital format.

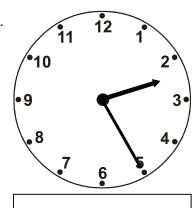
1.



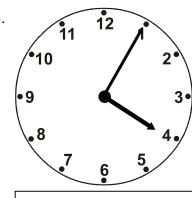
2.



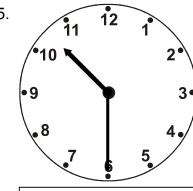
3.



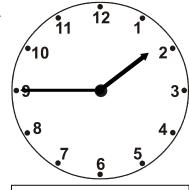
4.



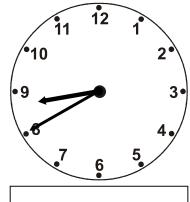
5.



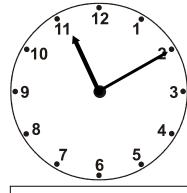
6.



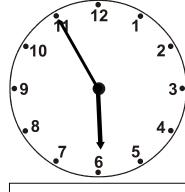
7.



8.



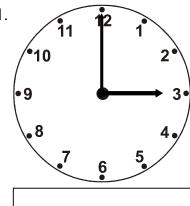
9.



10.



11.



12.

